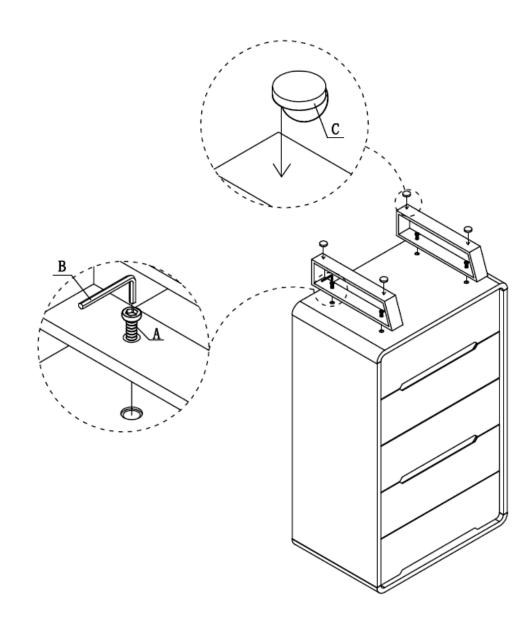


SETTING FITTINGS					DR-13612
FITTINGS	SPEC.	AMOUNT	FITTINGS	SPEC.	AMOUNT
A	M8x15	4pcs	В	5 mm	1pcs
С		4pcs	D		2pcs
Е	3. 5x30	4pcs	F	N	4pcs

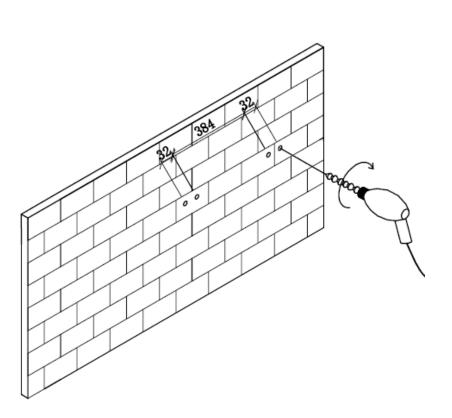




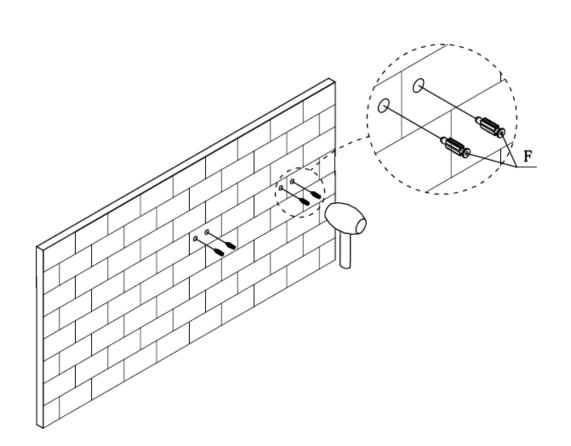
ASSEMBLY INSTRUCTION 7111-136-I2-2081







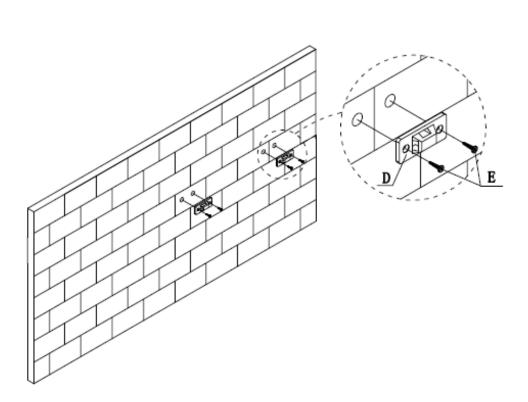




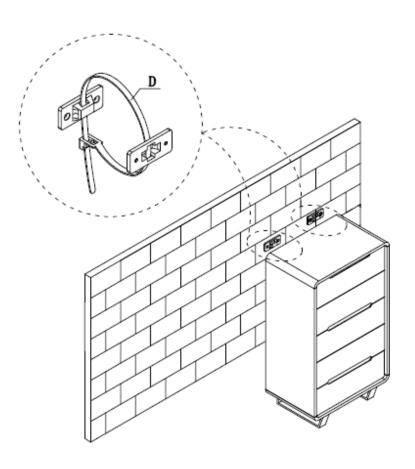
ASSEMBLY INSTRUCTION 7111-136-I2-2081












ASSEMBLY INSTRUCTION 7011-136-I2-2081







Anti-Tip Kit

It is recommended that the Anti-tip kit included with this product be installed for added safety and stability. It is essential to use wall anchort appropriate for your wall type, along with appropriate screws, for proper mountin. The screws included in this Anti-Tip Kit may not be suited for all wall types. Mounting to wood studs is recommended. Consult a qualified professional or your local hardware store for appropriate mountin hardware suited for your specific wall medium.